
Issue a Vehicle Driving License

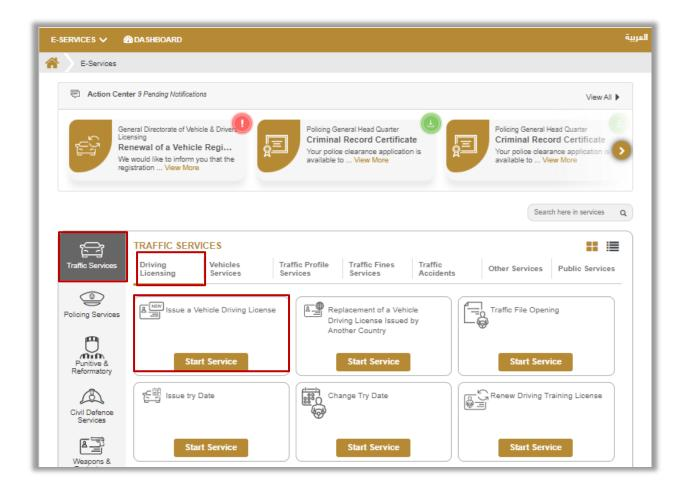
Moi Services Website

User Manual



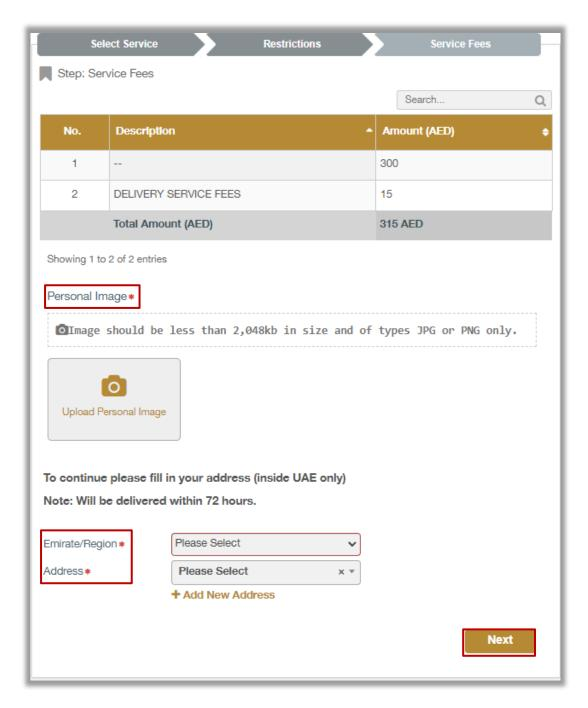
1. Access to the Service:

To apply for a new driving license, go to traffic services, then navigate to **Issue a Vehicle Driving License** service from the driving licensing list and then press the **Start service** button.

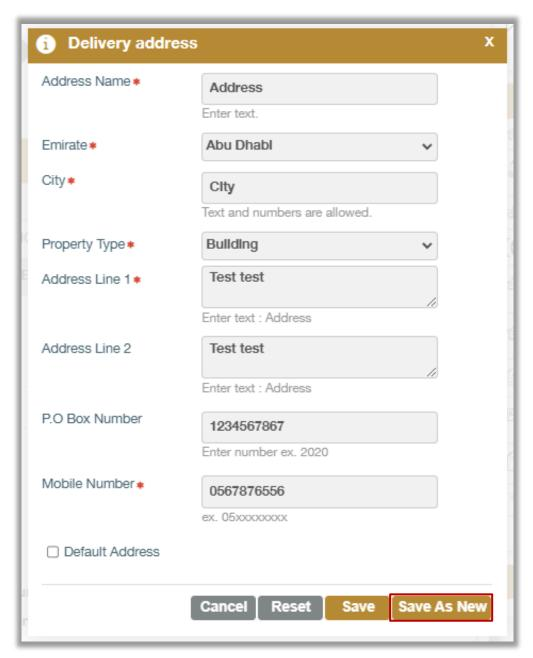


2. Service Steps:

- 1.Service and delivery fees will be displayed as shown below, upload personal image then enter delivery address details which include the following:
- 1. Select Emirate or region
- 2.Select **Address:** Where you can select an address from the registered addresses or add new one by clicking on **add new address** button.



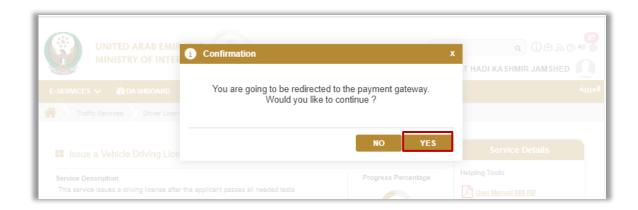
2.1. When you click the **Add New Address** button the below form will appear through which you can add the details of the delivery address, enter the required data and then click on **Save As New** button.



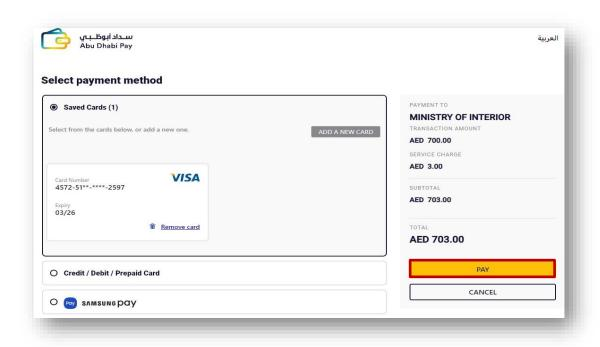
2.2. The added address will be displayed in the **address** list, select the delivery address and then click on **Next** button.



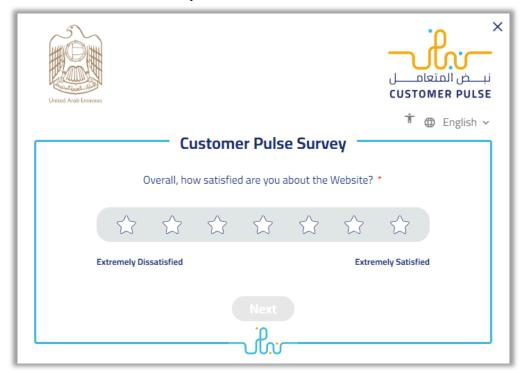
3.To confirm the payment step, click on **yes** button.

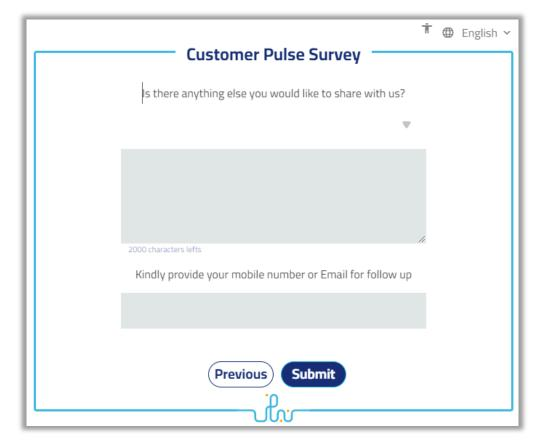


4. You will be redirected to the Payment Gateway, Select the desired payment method (select registered card, or add a new payment card), then click on **Pay icon**.



5. Add your rating of the service through the customer pulse survey screens shown below.





6.After successful payment, payment receipt information as well as receipt attachment will be displayed.

